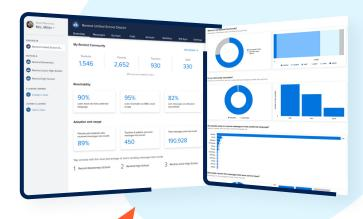
Remind

The Enhanced Data Dashboard

Everything you need to know to supercharge community outreach



Remind's Enhanced Data Dashboard gives administrators meaningful insights in an intuitive interface, making it easy to understand the communication taking place across your schools and throughout your district. With the Enhanced Data Dashboard, you'll be able to see at a glance how everyone in your community—teachers, staff, students, and parents—is using Remind, as well as how effectively your messages drive engagement.

Here's the need-to-have data that enables you to meet your community engagement needs at scale and with equity in mind.

By the numbers: Get a pulse on daily communication

1

The Enhanced Data Dashboard provides you with an at-a-glance summary of all the key engagement numbers for your community, from a breakdown of Remind users to statistics about reachability, adoption, and usage.

The overview tab includes the following sections:



My Remind community

Get a bird's-eye view of all the users in your organization, broken down by role.



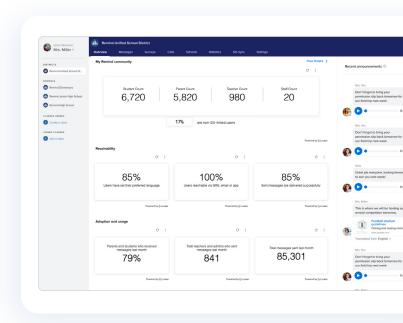
Reachability

Make sure you're reaching everyone in your community with an overview of user language settings, user notification settings, and message delivery rates.



Adoption and usage

Track engagement by assessing who's sending messages, who's receiving them, and total message volume.





Powerful statistics: Drill down to more data with just a few clicks



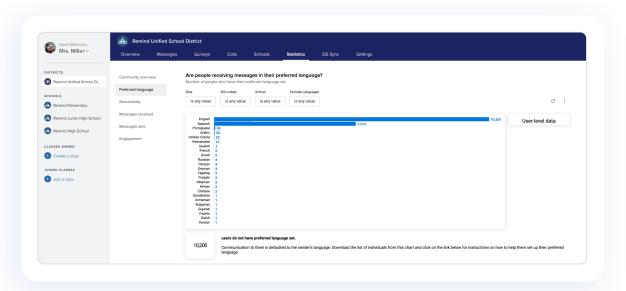
The Enhanced Data Dashboard also gives you the ability to dive deeper into your data so you can optimize usage and improve equitable engagement in your community. The data in each section can be filtered by role and SIS-linked status, as well as additional fields as needed, in order to provide you with the view you need.

The statistics tab includes the following sections:



Preferred language

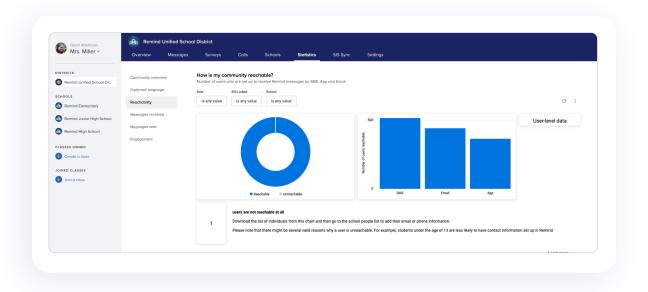
Make sure every family in your community is receiving messages in their home language. This section lets you see how many people have selected a preferred language for their communications, as well as any accounts that need to be updated with a selection.





Reachability

Engagement depends on your community's ability to receive messages. This section includes the number of users who have set up valid devices, as well as the number of people receiving SMS, app, or email notifications.

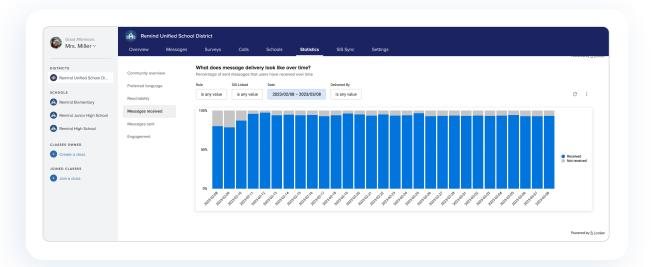






Messages received

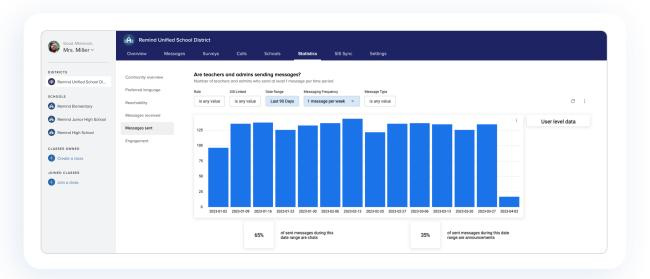
Follow up on reachability by tracking message delivery rates in your community over time.



*

Messages sent

The more your community communicates, the more engaged they are in student learning. This section shows the percentage of teachers and admins sending at least one message per day, week, or month, giving you insight into how you can support your staff in increasing engagement.





Weekly engagement report

Finally, you can download a weekly engagement report with all the data you need—perfect for reporting or supporting engagement initiatives at the family, school, and district levels.



"Just right" data at your fingertips

As an administrator, it can be a challenge to find the right balance for actionable data—not too much, not too sparse, but just right. Remind's Enhanced Data Dashboard gives you all the metrics you need to support effective outreach, whether you're looking for a high-level overview or doing a deep dive in specific areas—so you can make informed decisions to uplevel and sustain engagement in your community.

The Enhanced Data Dashboard is available as an upgrade for schools and districts with Remind Hub.

To get key engagement insights for your school or district organization, contact your customer success manager or learn more about upgrading to Remind Hub.

